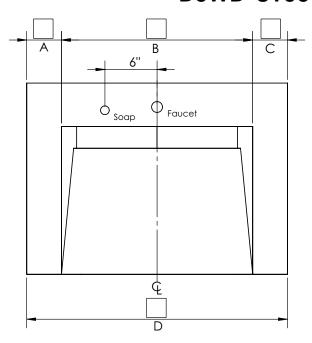
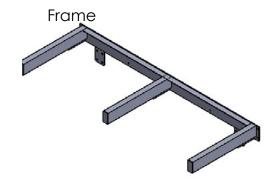


DESIGNER SERIES WEIR DECK DSWD-81000



DSWD Plan View Scale: 1:8


Mounting Options



No Mounting Options (provided by others)

Angle Brackets





Standard Size Custom Size

	Dimensions		
	Standard	Custom	
4 +	4"		
; 3 +	22"		
- () =	4"		
_)	30"		

*A+B+C=D

Standard Size

Custom Size

Standard	Standard Sizes		
Soap Hole	1"		
Faucet Hole	1 1/4"		
Apron	5"		

Notes

Sloan

Phone: 1-800-982-5839 Fax: 1-800-447-8329 www.sloan.com © 2016 Sloan Valve Company

DESIGNER SERIES WEIR DECK DSWD-81000

PROJECT INFORMATION					
Architect/Designer	Project Name	Email	Phone		
State	Location Details	Sloan Representative	Cloud for Sales ID #		

Date (mm/dd/yyyy)

SINK INFORMATION		
Sink Quantity	Faucet Quantity (per sink)	Soap Dispenser Quantity (per sink)
Sloan Faucet Model Type	Sloan Faucet Code	Sloan Soap Dispenser Model
Basin Grate	Faucet Hole Size (If Non Sloan)	Soap Dispenser Hole Size (If Non Sloan)
Corian® Color	Drawing Requested?	Notes
Zodiaq® Color		

INTERNAL USE ONLY Internal Sloan Representative Shipping Lead Time* Compliance Notes Quote Number List Price \$ (Good for 60 Days)

Approvers Title

Silestone® Color**

specify in notes box Approval Signature

If alternative color option please

^{*}Lead Time Starts upon Sloan's receipt of order - Note: Changes to Drawings after sign off may extend lead time

^{**}Any Corian or Zodiac sinks longer than 120 inches will need to be seamed on site, any Silestone sinks over 119.5 inches will need to be seamed on site. Quartz materials that are seamed will have a visible seam.